


DIESEL FORKLIFTS

NXS-Series, 2.5 to 3.5 ton capacity

⊕ EMEA



INTRODUCTION

BOBCAT'S HISTORY

In 1958, Melroe Manufacturing Company introduced a compact front-end loader that evolved quickly into the M400, the world's first true skid steer loader. The company soon adopted what became the world-famous 'Bobcat' brand – and its success paved the way for the global compact equipment industry we know today.

▶ YEARS OF EXPERIENCE

In 2021, Bobcat expanded its portfolio by acquiring Doosan Industrial Vehicle. This specialist in material handling equipment constructed its first forklift in 1968 and went on to establish a global presence with 400 dealers in 93 countries.



▶ BOBCAT TODAY

Bobcat is expanding its portfolio with the addition of forklifts and reach trucks for the material handling industry. Offering a comprehensive line-up that will meet all your intralogistics needs. Bobcat forklifts and reach trucks are produced in our factory in Korea, while our premium quality warehouse equipment is made in Germany.

NXS Series Diesel Forklifts 3

OUR MISSION

We empower operators to accomplish more, while working in the toughest conditions and tightest situations. When our customers have the will, we provide the way.

TOUGH, AGILE & SAFE

PREADY TO GIVE YOUR BUSINESS A LIFT

Boost your business with our NXS-Series forklifts, designed for optimal performance. Built around a high-performance, powerful, and efficient engine, it excels in driving, lifting, lowering, and gradeability. This machine is not only safe, but rugged, dependable, and easy to service, ensuring a low total cost of ownership.







▶ ULTIMATE PRODUCTIVITY

Maximize productivity with the NXS-Series. Its superior travel speed, lift speed, and gradeability outshine competitors. The hightorque engine at low RPM boosts acceleration, driving, and climbing performance.



▶ ALL-DAY COMFORT

Work through the shift in comfort and with less fatigue with many quality-of-life features as standard: ergonomic seat, color display, plenty of leg room, anti-slip plate, and more.



DRIVEN BY SAFETY

Enjoy peace of mind provided by the machine's excellent all-around visibility, superb stability, and a full suite of smart sensors.

P. 10-11




▶ MAXIMUM UPTIME

Cut costs with longer service intervals and highquality Bobcat parts and consumables for long-lasting machine efficiency. P. 12–13

THE RESIDENCE OF THE PARTY OF T

OUTSTANDING PRODUCTIVITY





EXCELLENT VISIBILITY

Thanks to the precisely designed overhead guard with angled roof bars, and excellent visibility through the mast, you'll get the best view of the task at hand and accomplish more every day.

▶ POWERFUL DIESEL ENGINE

The high-performance yet efficient diesel engine with 45.6 kW of power and high torque at low RPM provides the best-in-class travel and lifting speeds. The available multi-torque model lets you tweak your machine performance to adapt to any job.





▶ ADJUSTED TO YOUR NEEDS

The VCU (Vehicle Control Unit) allows you to see all critical parameters at a glance – it also lets you adjust the speed limit and reverse lock speed limit on the fly, so you can get in total sync with your truck and do more.

▶ REACH NEW HEIGHTS

Experience superb climbing power with the combination of a powerful engine, a strong transaxle, and a sturdy frame structure. Elevate your expectations as the NXS-Series conquers steep slopes with an impressive gradeability of up to 25%*.

* (D30NXS, Gradeability @ 1.6 km/h, loaded)

COMFORT & CONTROLS









EASILY ADJUSTABLE SEAT & COLUMN

The suspension seat provides all-day comfort for long shifts. The seat and the steering wheel column are easy to adjust so every operator can feel right at home in the cab.

▶ ERGONOMIC CONTROLS

Operate your machine with ease, thanks to the ergonomic design of well-placed levers and switches, while a steering wheel knob helps reduce fatigue.





LARGE IN-CAB DISPLAY

You can see all the important info on the screen of your in-cab display. With this large 5-inch (or optional 7-inch) screen, you can check and control the truck's performance settings on the go with the simple touch of a button.

▶ REAR CAMERA DISPLAY

Equip your machine with a rear camera that feeds into the in-cab display when in reverse, ensuring you always have the best view of your workplace without sacrificing comfort.

▶ MINIMIZED NOISE



The use of a new U-joint powertrain and oil-cooled disc brakes helps minimize noise and vibration to 77 dBA at the operator's ears.

WELL-PLACED HANDLES




Thanks to the well-placed entry bar and handles, stepping in and out of your vehicle is quick and comfortable.

PREAR GRAB BAR WITH HORN



Gives the operator a handy grip for backing up. You can add a horn for an even safer work experience.



SAFETY IN EVERY MOVE

▶ ADVANCED PROTECTION FOR YOU AND YOUR OPERATION

Bobcat forklifts have safety embedded in their DNA. Packed with tons of features that protect your health and your investment, these machines give you peace of mind in every task, every day.

▶ OPERATOR SENSING SYSTEM (OSS)

The machine's travel and mast lifting functions stop when the operator leaves the seat. The operator must also be seated with a fastened seatbelt to ensure that the forklift won't perform any unintended movements.

▶ ELECTRIC PARKING BRAKE (EPB)

The parking brake engages automatically. This safety feature ensures that the vehicle remains stationary when the operator exits the seat


▶ ANTI-SLIP STEP & ENTRY BAR

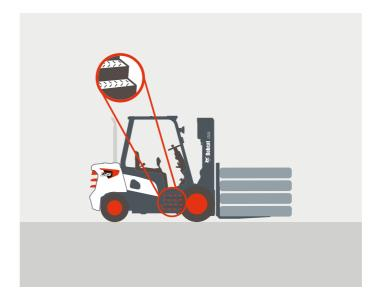
The low anti-slip step ensures comfortable and safe mounting and dismounting of the vehicle for extra peace of mind.

▶ REVERSE LOCK

Changing directions from forward to reverse is only possible when the machine's speed is less than 3 km/h.









▶ GROUND SPEED CONTROL

To further increase safety, you can set a speed limit to keep the forklift from going too fast. The speed limit can be set separately for forward and reverse directions.

CONCEALED TILT CYLINDERS


Integrated tilt cylinders on the floor plate enhance safety, eliminating the risk of tipping over.

LARGE PANORAMIC MIRROR

The large panoramic mirror provides great visibility onto the rear working area, increasing safety and adding to overall productivity at the same time.

▶ POWERFUL LED LIGHTS

The powerful LED lights illuminate even the darkest places in your workplace for increased safety and productivity.









BUILT TO LAST

EXCELLENT RELIABILITY

according to the operator's preferences

Thanks to the powerful diesel engine, oil-cooled disc brakes, and easily accessible components, Bobcat NXS-Series diesel forklifts are built tough to ensure maximum uptime and dependability.

Tilt cylinders under the floor plate to protect against dust and debris Superb cooling performance thanks to optimized airflow in the counterweight and a high-capacity charging pump for coolant Smart frame structure with a low center of gravity to maximize stability and durability J-Hook mounts distribute weight evenly, preventing axle stress Oil-cooled disc brake (ODB) with a lifespan of up to 20 000 hours Easily removable side panel and backplate for quick access to service main components Simply by connecting a laptop to the forklift, Optional belly plate for a technician can adjust all the parameters an additional layer of protection

for the main components

THERE'S NO TIME FOR DOWNTIME. **STAND UP TO EVERY TASK** THAT COMES YOUR WAY. DAY AFTER DAY.



WARRANTY

Bobcat develops every machine to the highest standards of quality and durability. That's why our standard warranty provides 24 months or 2 000 operating hours (whichever occurs first) of coverage.







▶ PROTECTION PLUS EXTENDED WARRANTY

Enjoy total peace of mind with Protection Plus extended warranty. Providing the same level of protection as the standard warranty, Protection Plus also reflects different customer needs and expectations by offering a choice of durations and annual operating hours.

EXTENSIVE DEALER NETWORK

You can rely on our network of dealers and service partners who are always ready to help you.

BOBCAT GENUINE PARTS

Quality components delivered to our dealers guarantee that all of our equipment is built to last, withstand the toughest conditions and provide reliable performance.



MAIN SPECIFICATIONS

TECHNICAL DATA ACCORDING TO VDI 2198						
		D25NXS	D30NXS	D33NXS	D35NXS	
Load capacity (kg)	Q	2 500	3 000	3 300	3 500	
Load center (mm)	С		5	00		
Load distance: center of driveaxle to fork (mm)	х	480	4	85	495	
Wheelbase (mm)	у		1 700		1 750	
Service weight (kg)		4 000	4 510	4 610	4 750	
Tires: pneumatic (P), solid (S), cushion (C)		P, S				
Tread, front (mm)	b11	1 060				
Tread, rear (mm)	b12	980				
Tilt of mast / fork carriage forward / backward (°)	α/β	6 / 10				
Height, mast lowered (mm)	h1		1 580 - 3 430		1 580 - 3 245	
Free lift (mm)	h2	147 -	2 705	152 - 2 705	152 - 2 345	
Lift (mm)	h3		2 030 - 7 810		1 800 - 6 900	
Height, mast extended (mm)	h4	3 795 - 6 797				
Height of overhead guard (mm)	h6	2 160				
Height of seat (mm)	h7		1	185		
Overall length (mm)	11	3 730	3 795	3 810	3 875	
Length to forkface (mm)	12	2 680	2 745	2 760	2 825	
Overall width (mm)	b1/b2		12	290		
Fork dimensions (mm)	s/e/I	45×100×1 050	45×122×1 050	50×122	2×1 050	
Fork carriage ISO 2328, class		II		III		
Ground clearance, loaded, below mast (mm)	m1	115		105		
Ground clearance, center of wheelbase (mm)	m2		1	43		
Aisle width for pallets 1 000×1 200 crossways (mm)	Ast	4 070	4 115	4 135	4 195	
Aisle width for pallets 800 × 1 200 lengthways (mm)	Ast	4 270	4 315	4 335	4 395	
External turning radius (mm)	Wa	2 390	2 430	2 450	2 500	
nternal turning radius (mm)	b13		735		750	
Travel speed, loaded / unloaded (km/h)		20 / 20				
Lift speed, loaded / unloaded (mm/s)		515 / 560	510 / 560	505 / 560	430 / 480	
Lowering speed, loaded / unloaded (mm/s)		510 / 460				
Max. drawbar pull, loaded / unloaded (kg)		2 133 / 2 090	2 024 / 2 057	2 111 / 2 060	2 090 / 2 050	
Max. gradeability, loaded / unloaded (%)		33 / 35	29 / 50	27 / 48	26 / 46	
Engine manufacturer / type		DM02VA STAGE-5				
Engine power according to DIN ISO1585 (kW)		45.6				
Rated speed (min ⁻¹)		2 200				
Torque at 1/min (N•m)		300 @ 1 200~1 400				
Cycle / number of cylinders / Displacement (-/cm³)		4/4/2392				
Fuel consumption according to VDI cycle (I/h)		3.4	3.8	3.9	4	

Specification values quoted in this specification sheet have been rounded. Performance may vary depending on operating conditions. Products and specifications are subject to improvement and change without prior notice.

(1) Mast dimensions refer to a range from the lowest to highest available mast with load backrest.

Note: Load capacities with load backrest are based on the standard chassis without side shifter.

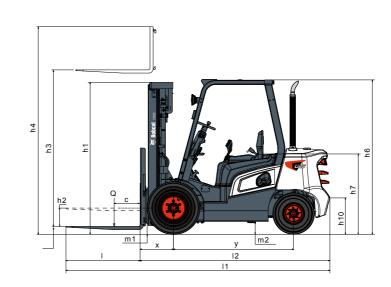
STANDARD EQUIPMENT & OPTIONS

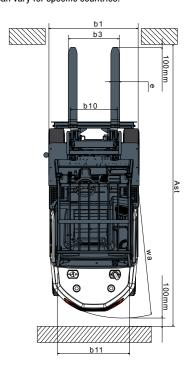
PRODUCTIVITY	
High powered, fuel efficient engine	✓
Powerful gradeability	✓
Multi torque mode	✓
Auto tilt leveling	✓
Wide steering angle	✓
Quick disconnect hose couplings (3 or 4 way)	•
SAFETY	
Operating Sensing System (OSS)	✓
Mast Lowering Interlock & Tilt Lock (ISO3691)	✓
Electric parking brake	✓
LED front lights and rear combination lights	✓
Back-up alarm	✓
Panoramic rear-view mirror	✓
Reverse lock	✓
Improved visibility	✓
Ground speed control	✓
Strobe LED light	•
Rear blue safety LED light	•
Red or blue fence (zone) light	•
Additional rear LED lights	•
Fuel cap with key lock	•
RELIABILITY	
Mast with IC beam	✓
Auto shift controller	✓
Reverse lock	✓
Oil-cooled disc brakes	✓
Pre-cleaner	•
Increased fan speed	•
Pre-fuel filter	•
Under protection (belly plate)	•

Ergonomic operator compartment Figacious leg room Large entry grab bar Adjustable steering column Compact steering wheel USB port & aux power Document clip Storage area 5" full color display Low noise level 7" full color display Cup holder Operator fan Inside exhaust muffler Rear grab bar with horn Various (deluxe) suspensions seats Modular cab — Type A, B, C Full cab (with air conditioner, additional sound suppression, heater, wipers) SERVICEABILITY Integrated type vehicle control unit (VCU) Counterweight easy detachable top / rear cover Toolless removable side cover Wide hood open angle with locking cylinder Easy to access fuse and relay (junction) box Fasy diagnosis via laptop Service notification Inside exhaust muffler	STANDARD EQUIPMENT & OPTIONS	
Spacious leg room Large entry grab bar Adjustable steering column Compact steering wheel USB port & aux power Document clip Storage area 5" full color display Low noise level 7" full color display Cup holder Operator fan Inside exhaust muffler Rear grab bar with horn Various (deluxe) suspensions seats Modular cab – Type A, B, C Full cab (with air conditioner, additional sound suppression, heater, wipers) SERVICEABILITY Integrated type vehicle control unit (VCU) Counterweight easy detachable top / rear cover Toolless removable side cover Wide hood open angle with locking cylinder Easy to access fuse and relay (junction) box Easy diagnosis via laptop Service notification	ERGONOMICS	
Large entry grab bar Adjustable steering column Compact steering wheel USB port & aux power Document clip Storage area 5" full color display Low noise level 7" full color display Cup holder Operator fan Inside exhaust muffler Rear grab bar with horn Various (deluxe) suspensions seats Modular cab — Type A, B, C Full cab (with air conditioner, additional sound suppression, heater, wipers) SERVICEABILITY Integrated type vehicle control unit (VCU) Counterweight easy detachable top / rear cover Toolless removable side cover Wide hood open angle with locking cylinder Easy to access fuse and relay (junction) box Easy diagnosis via laptop Service notification	Ergonomic operator compartment	✓
Adjustable steering column Compact steering wheel USB port & aux power Document clip Storage area 5" full color display Low noise level 7" full color display Cup holder Operator fan Inside exhaust muffler Rear grab bar with horn Various (deluxe) suspensions seats Modular cab — Type A, B, C Full cab (with air conditioner, additional sound suppression, heater, wipers) SERVICEABILITY Integrated type vehicle control unit (VCU) Counterweight easy detachable top / rear cover Toolless removable side cover Wide hood open angle with locking cylinder Easy to access fuse and relay (junction) box Easy diagnosis via laptop Service notification ✓	Spacious leg room	✓
Compact steering wheel USB port & aux power Document clip Storage area 5" full color display Low noise level 7" full color display Cup holder Operator fan Inside exhaust muffler Rear grab bar with horn Various (deluxe) suspensions seats Modular cab — Type A, B, C Full cab (with air conditioner, additional sound suppression, heater, wipers) SERVICEABILITY Integrated type vehicle control unit (VCU) Counterweight easy detachable top / rear cover Toolless removable side cover Wide hood open angle with locking cylinder Easy to access fuse and relay (junction) box Fasy diagnosis via laptop Service notification	Large entry grab bar	✓
USB port & aux power Document clip Storage area 5" full color display Low noise level 7" full color display Cup holder Operator fan Inside exhaust muffler Rear grab bar with horn Various (deluxe) suspensions seats Modular cab — Type A, B, C Full cab (with air conditioner, additional sound suppression, heater, wipers) SERVICEABILITY Integrated type vehicle control unit (VCU) Counterweight easy detachable top / rear cover Toolless removable side cover Wide hood open angle with locking cylinder Easy to access fuse and relay (junction) box Fasy diagnosis via laptop Service notification	Adjustable steering column	✓
Document clip Storage area 5" full color display Low noise level 7" full color display Cup holder Operator fan Inside exhaust muffler Rear grab bar with horn Various (deluxe) suspensions seats Modular cab — Type A, B, C Full cab (with air conditioner, additional sound suppression, heater, wipers) SERVICEABILITY Integrated type vehicle control unit (VCU) Counterweight easy detachable top / rear cover Toolless removable side cover Wide hood open angle with locking cylinder Easy to access fuse and relay (junction) box Easy diagnosis via laptop Service notification	Compact steering wheel	✓
Storage area 5" full color display Low noise level 7" full color display • Cup holder Operator fan Inside exhaust muffler Rear grab bar with horn Various (deluxe) suspensions seats Modular cab – Type A, B, C Full cab (with air conditioner, additional sound suppression, heater, wipers) SERVICEABILITY Integrated type vehicle control unit (VCU) Counterweight easy detachable top / rear cover Toolless removable side cover Wide hood open angle with locking cylinder Easy to access fuse and relay (junction) box Easy diagnosis via laptop Service notification	USB port & aux power	✓
5" full color display Low noise level 7" full color display Cup holder Operator fan Inside exhaust muffler Rear grab bar with horn Various (deluxe) suspensions seats Modular cab – Type A, B, C Full cab (with air conditioner, additional sound suppression, heater, wipers) SERVICEABILITY Integrated type vehicle control unit (VCU) Counterweight easy detachable top / rear cover Toolless removable side cover Wide hood open angle with locking cylinder Easy to access fuse and relay (junction) box Easy diagnosis via laptop Service notification	Document clip	✓
Low noise level 7" full color display • Cup holder Operator fan Inside exhaust muffler Rear grab bar with horn Various (deluxe) suspensions seats Modular cab – Type A, B, C Full cab (with air conditioner, additional sound suppression, heater, wipers) SERVICEABILITY Integrated type vehicle control unit (VCU) Counterweight easy detachable top / rear cover Toolless removable side cover Wide hood open angle with locking cylinder Easy to access fuse and relay (junction) box Easy diagnosis via laptop Service notification	Storage area	✓
7" full color display Cup holder Operator fan Inside exhaust muffler Rear grab bar with horn Various (deluxe) suspensions seats Modular cab – Type A, B, C Full cab (with air conditioner, additional sound suppression, heater, wipers) SERVICEABILITY Integrated type vehicle control unit (VCU) Counterweight easy detachable top / rear cover Toolless removable side cover Wide hood open angle with locking cylinder Easy to access fuse and relay (junction) box Easy diagnosis via laptop Service notification	5" full color display	✓
Cup holder Operator fan Inside exhaust muffler Rear grab bar with horn Various (deluxe) suspensions seats Modular cab – Type A, B, C Full cab (with air conditioner, additional sound suppression, heater, wipers) SERVICEABILITY Integrated type vehicle control unit (VCU) Counterweight easy detachable top / rear cover Toolless removable side cover Wide hood open angle with locking cylinder Easy to access fuse and relay (junction) box Easy diagnosis via laptop Service notification	Low noise level	✓
Operator fan Inside exhaust muffler Rear grab bar with horn Various (deluxe) suspensions seats Modular cab – Type A, B, C Full cab (with air conditioner, additional sound suppression, heater, wipers) SERVICEABILITY Integrated type vehicle control unit (VCU) Counterweight easy detachable top / rear cover Toolless removable side cover Wide hood open angle with locking cylinder Easy to access fuse and relay (junction) box Easy diagnosis via laptop Service notification	7" full color display	•
Inside exhaust muffler Rear grab bar with horn Various (deluxe) suspensions seats Modular cab – Type A, B, C Full cab (with air conditioner, additional sound suppression, heater, wipers) SERVICEABILITY Integrated type vehicle control unit (VCU) Counterweight easy detachable top / rear cover Toolless removable side cover Wide hood open angle with locking cylinder Easy to access fuse and relay (junction) box Easy diagnosis via laptop Service notification	Cup holder	•
Rear grab bar with horn Various (deluxe) suspensions seats Modular cab – Type A, B, C Full cab (with air conditioner, additional sound suppression, heater, wipers) SERVICEABILITY Integrated type vehicle control unit (VCU) Counterweight easy detachable top / rear cover Toolless removable side cover Wide hood open angle with locking cylinder Easy to access fuse and relay (junction) box Easy diagnosis via laptop Service notification	Operator fan	•
Various (deluxe) suspensions seats Modular cab – Type A, B, C Full cab (with air conditioner, additional sound suppression, heater, wipers) SERVICEABILITY Integrated type vehicle control unit (VCU) Counterweight easy detachable top / rear cover Toolless removable side cover Wide hood open angle with locking cylinder Easy to access fuse and relay (junction) box Easy diagnosis via laptop Service notification	Inside exhaust muffler	•
Modular cab – Type A, B, C Full cab (with air conditioner, additional sound suppression, heater, wipers) SERVICEABILITY Integrated type vehicle control unit (VCU) Counterweight easy detachable top / rear cover Toolless removable side cover Wide hood open angle with locking cylinder Easy to access fuse and relay (junction) box Easy diagnosis via laptop Service notification	Rear grab bar with horn	•
Full cab (with air conditioner, additional sound suppression, heater, wipers) SERVICEABILITY Integrated type vehicle control unit (VCU) Counterweight easy detachable top / rear cover Toolless removable side cover Wide hood open angle with locking cylinder Easy to access fuse and relay (junction) box Easy diagnosis via laptop Service notification	Various (deluxe) suspensions seats	•
heater, wipers) SERVICEABILITY Integrated type vehicle control unit (VCU) Counterweight easy detachable top / rear cover Toolless removable side cover Wide hood open angle with locking cylinder Easy to access fuse and relay (junction) box Fasy diagnosis via laptop Service notification	Modular cab – Type A, B, C	•
Integrated type vehicle control unit (VCU) Counterweight easy detachable top / rear cover Toolless removable side cover Wide hood open angle with locking cylinder Easy to access fuse and relay (junction) box Fasy diagnosis via laptop Service notification	, , , , , , , , , , , , , , , , , , , ,	•
Counterweight easy detachable top / rear cover Toolless removable side cover Wide hood open angle with locking cylinder Easy to access fuse and relay (junction) box Fasy diagnosis via laptop Service notification	SERVICEABILITY	
Toolless removable side cover Wide hood open angle with locking cylinder Easy to access fuse and relay (junction) box ✓ Easy diagnosis via laptop Service notification ✓	Integrated type vehicle control unit (VCU)	1
Wide hood open angle with locking cylinder Easy to access fuse and relay (junction) box ✓ Easy diagnosis via laptop Service notification ✓	Counterweight easy detachable top / rear cover	✓
Easy to access fuse and relay (junction) box Easy diagnosis via laptop ✓ Service notification ✓	Toolless removable side cover	✓
Easy diagnosis via laptop ✓ Service notification ✓	Wide hood open angle with locking cylinder	✓
Service notification ✓	Easy to access fuse and relay (junction) box	✓
	Easy diagnosis via laptop	✓
Inside exhaust muffler •	Service notification	✓
	Inside exhaust muffler	•

^{*}This list is based on factory data. Standard or optional can vary for specific countries.

^{- =} not available





^{• =} option ✓ = standard



340 MACHINES / 150 ATTACHMENT FAMILIES / 1 TOUGH ANIMAL



SKID-STEER LOADERS



COMPACT TRACK LOADERS



COMPACT WHEEL LOADERS



FORKLIFTS



TELEHANDLERS



ROTARY TELEHANDLERS



LIGHT COMPACTION EQUIPMENT



COMPACT EXCAVATORS



COMPACT TRACTORS



SMALL ARTICULATED LOADERS



MINI TRACK LOADER



MOWERS



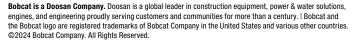
PORTABLE POWER

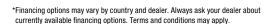


ATTACHMENTS

Bobcat







Doosan Bobcat EMEA, U Kodetky 1810, 263 12 Dobříš, Czech Republic